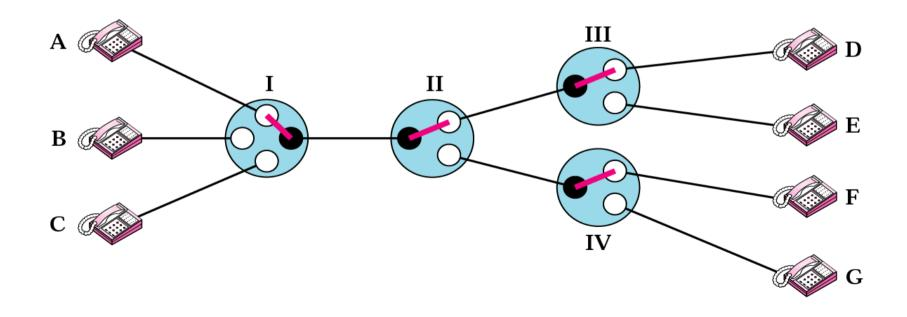


Circuit switched routing



Routing in Packet Switching Networks

- Key design issue for (packet) switched networks
- Select route across network between end nodes
- Characteristics required:
 - Correctness
 - Simplicity (Scalable)
 - Robustness vs Stability
 - Fairness vs Optimality
 - Efficiency (overhead)



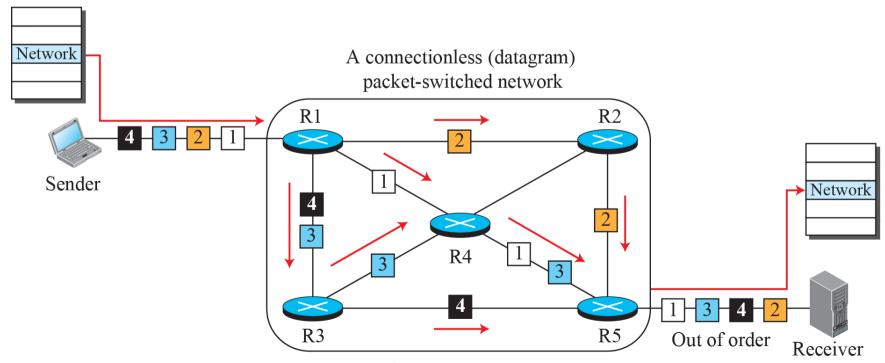
Routing Strategies - Flooding

- Packet sent by node to every neighbor
- Eventually multiple copies arrive at destination
- No network information required
- Each packet is uniquely numbered so duplicates can be discarded
- Need to limit infinite retransmission of packets
 - Can include a hop count in packets
 - Nodes can remember identity of packets retra

Packet-switched Routing

Choosing an optimal path

- According to a cost metric
- Decentralised: each router has full/necessary information

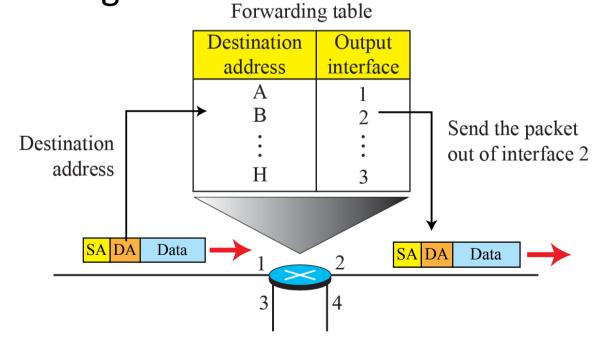


Router

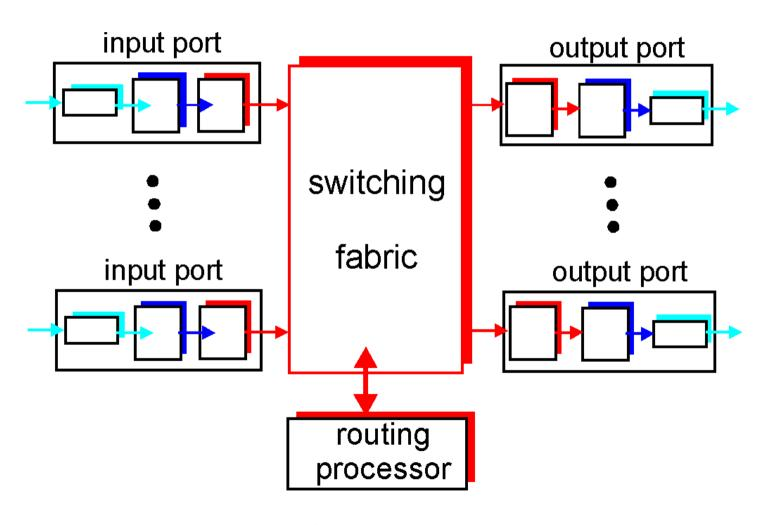
- Internetworking device
 - Passes data packets between networks
 - Checks Network Layer addresses
 - Uses Routing/forwarding tables

Two functions:

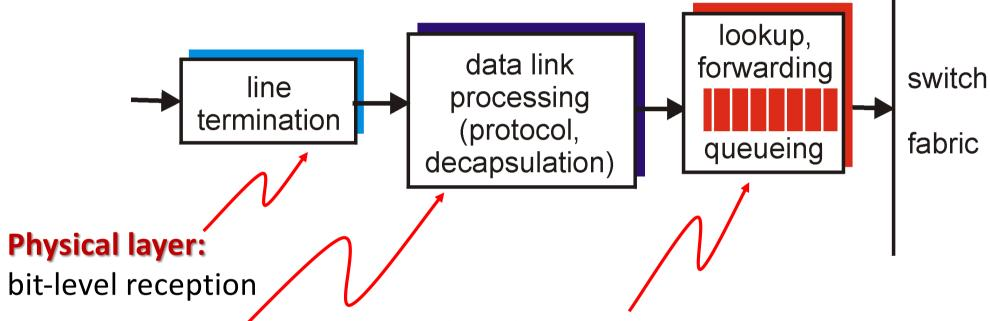
- 1. Routing
- 2. Forwarding



Router Architecture Overview



Input Port



Data link layer:

e.g., Ethernet

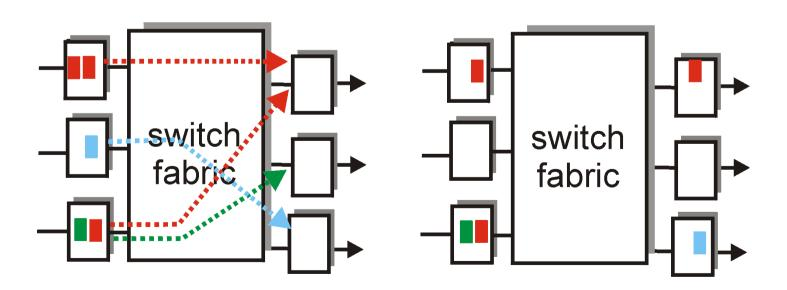
Decentralized switching:

- Given destination, lookup output port using routing table in input port memory
- Goal: complete input port processing at 'line speed'

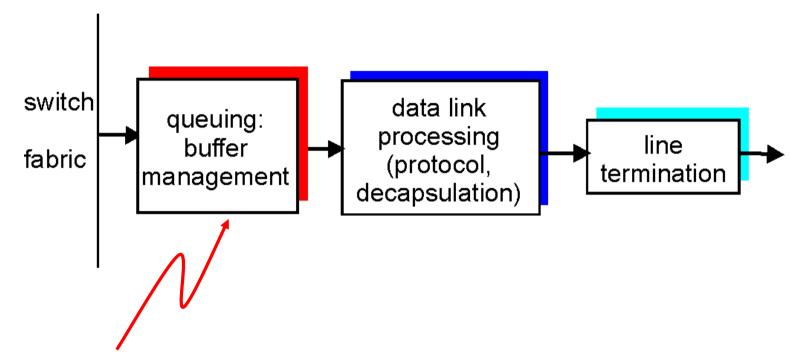
Input Port Queuing

- Fabric slower than sum of input ports

 queuing
- Delay and loss due to input buffer overflow
- Head-of-the-Line (HOL) blocking: Datagram at front of queue prevents others in queue from proceeding



Output Port

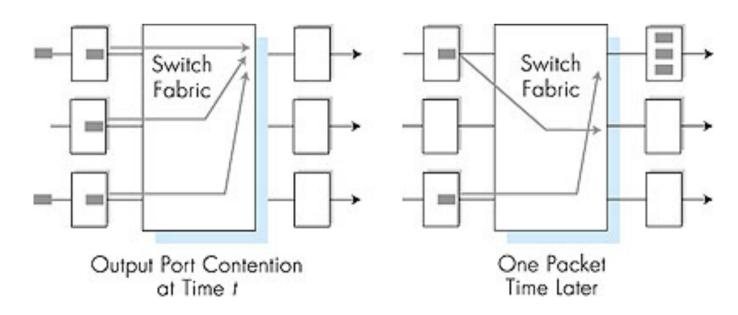


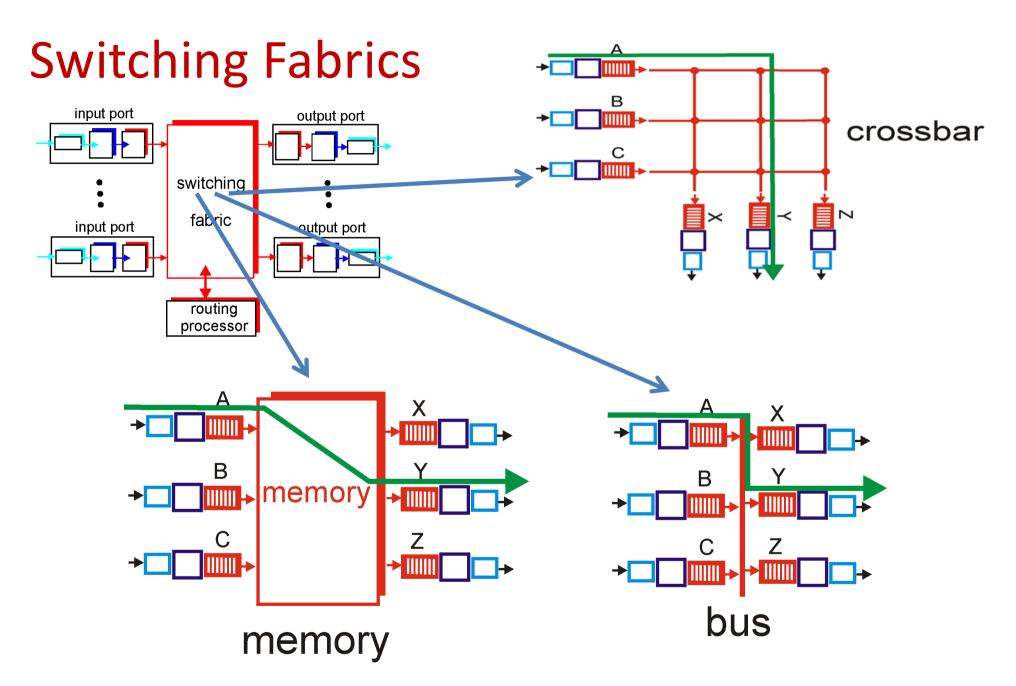
Scheduling:

FIFO, Weighted Fair Queuing, Priority Queuing etc.

Output Port Queuing

- Datagrams' arrival rate through the switch exceeds the transmission rate of the output line → buffering
- Delay and loss due to output port buffer overflow





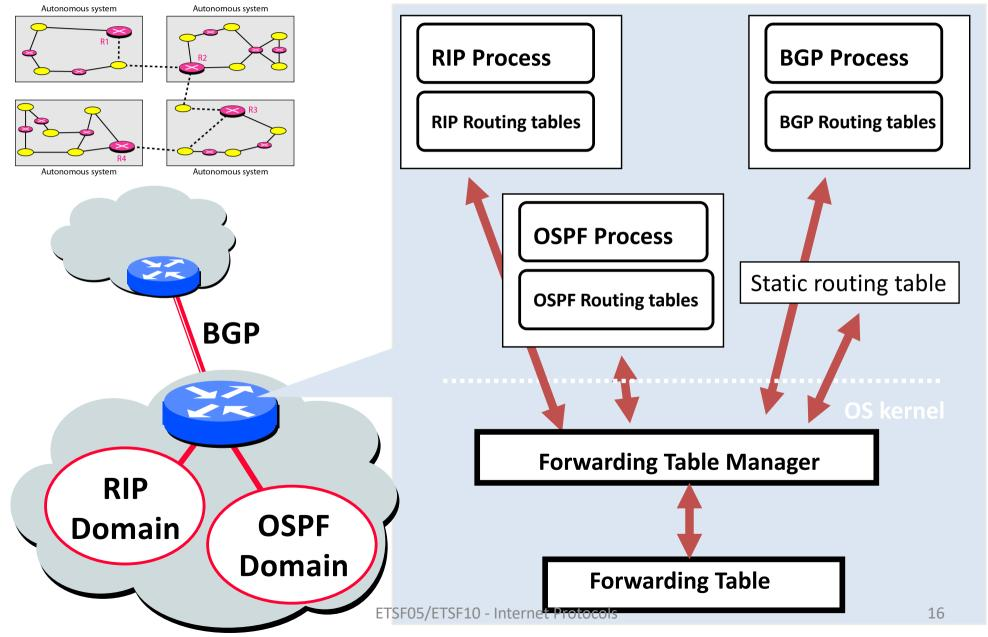
Router cache

- Save next hop for packet type (addr and TOS)
 - Keep packets within a session on the same path
 - Prohibits reordering
 - decreases delay variations
- Works in both directions
 - Reply take the same path as request
- Drawback: for long sessions (e.g. video) session continuity might be broken
- Typical for user networks

Queuing theory


- Mathematical models of router / switch behaviour
- Model stochastic properties
 - Often Markovian for simplicity
 - Averages
 - Steady state
- Performance modeling, investigate throughput, latency, packet loss etc.

Routing Tables and Forwarding Table



Performance Criteria

- Used for selection of route
- Simplest is to choose "minimum hop"
- Can be generalized as "least cost" routing
- Since "least cost" is more flexible it is more common than "minimum hop"



Best Path: Decision Time and Place

Decision time (when?)

- Packet or virtual circuit (session) basis
- Fixed or dynamically changing

Decision place (where?)

- Distributed made by each node
 - More complex, but more robust
- Centralized made by a designated node
- Source made by source station

Network Information Source and Update Timing

- Routing decisions usually based on knowledge of network, traffic load, and link cost
 - Distributed routing
 - Using local knowledge, information from adjacent nodes, information from all nodes on a potential route
 - Central routing
 - Collect information from all nodes

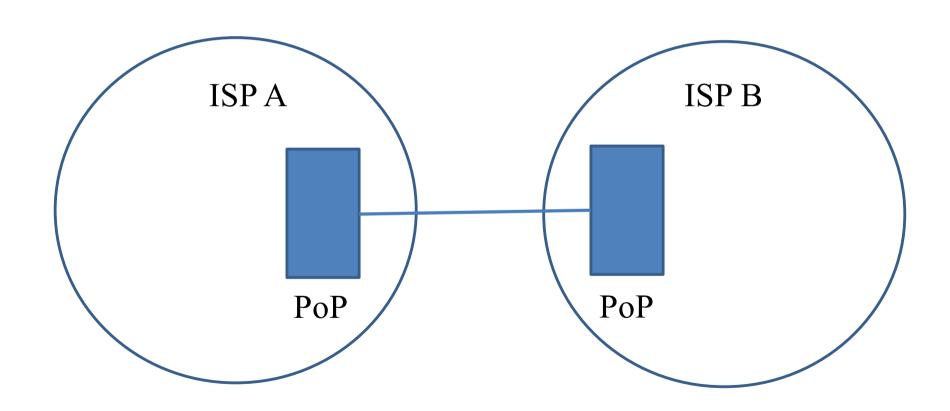
Issue of update timing

- Depends on routing strategy
- Fixed never updated
- Adaptive regular updates

Routing Strategies - Fixed Routing

- Use a single permanent route for each source to destination pair of nodes
- Determined using a least cost algorithm
- Route is fixed
 - Until a change in network topology
 - Based on expected traffic or capacity
- Advantage is simplicity
- Disadvantage is lack of flexibility
 - Does not react to congestion

Semi-permanent routing



Routing Strategies - Adaptive Routing

- Used by almost all packet switching networks
- Routing decisions change as conditions on the network change due to failure or congestion
- Requires information about network
- More complex
- Tradeoff between quality and overhead
- Reaction too fast, may lead to oscillations
- Reaction too slow, may lead to outdated information

ARPANET Routing Strategies 1st Generation

Distance Vector Routing

- 1969
- Distributed adaptive using estimated delay
 - Queue length used as estimate of delay
- Version of Bellman-Ford algorithm
- Node exchanges delay vector with neighbors
- Update routing table based on incoming information
- Doesn't consider line speed, just queue length and responds slowly to congestion

ARPANET Routing Strategies 2nd Generation

Link-State Routing

- 1979
- Distributed adaptive using delay criterion
 - Using timestamps of arrival, departure and ACK times
- Re-computes average delays every 10 seconds
- Any changes are flooded to all other nodes
- Re-computes routing using Dijkstra's algorithm
- Good under light and medium loads
- Under heavy loads, little correlation between reported delays and those experienced

ARPANET Routing Strategies 3rd Generation

- 1987
- Link cost calculation changed
 - Dampen routing oscillations
 - Reduce routing overhead
- Measure average delay over last 10 seconds and transform into link utilization estimate
- Calculate average utilization based on current value and previous average

$$U(n+1) = \frac{1}{2}\rho(n) + \frac{1}{2}U(n)$$

Use as link cost a function based on the average utilization

Autonomous Systems (AS)

- Exhibits the following characteristics:
 - Is a set of routers and networks managed by a single organization
 - Consists of a group of routers exchanging information via a common routing protocol
 - Except in times of failure, is connected (in a graphtheoretic sense); there is a path between any pair of nodes

Interior Router Protocol (IRP) Interior Gateway Protocol (IGP)

- A shared routing protocol which passes information between routers within an AS
- Custom tailored to specific applications and requirements

Examples

- Routing Information Protocol (RIP)
- Open Shortest Path First (OSPF)

Exterior Router Protocol (ERP) Exterior Gateway Protocol (EGP)

- Pass information between routers in different ASs
- Will need to pass less information than an IRP for the following reason:
 - To transfer a datagram from a host in one AS to a host in another AS, a router in the first system need only determine the target AS and devise a route to get into that target system
 - Once the datagram enters the target AS, the routers within that system can cooperate to deliver the datagram
 - The ERP is not concerned with, and does not know about, the details of the route within the target AS

Examples

- Border Gateway Protocol (BGP)
- Open Shortest Path First (OSPF)

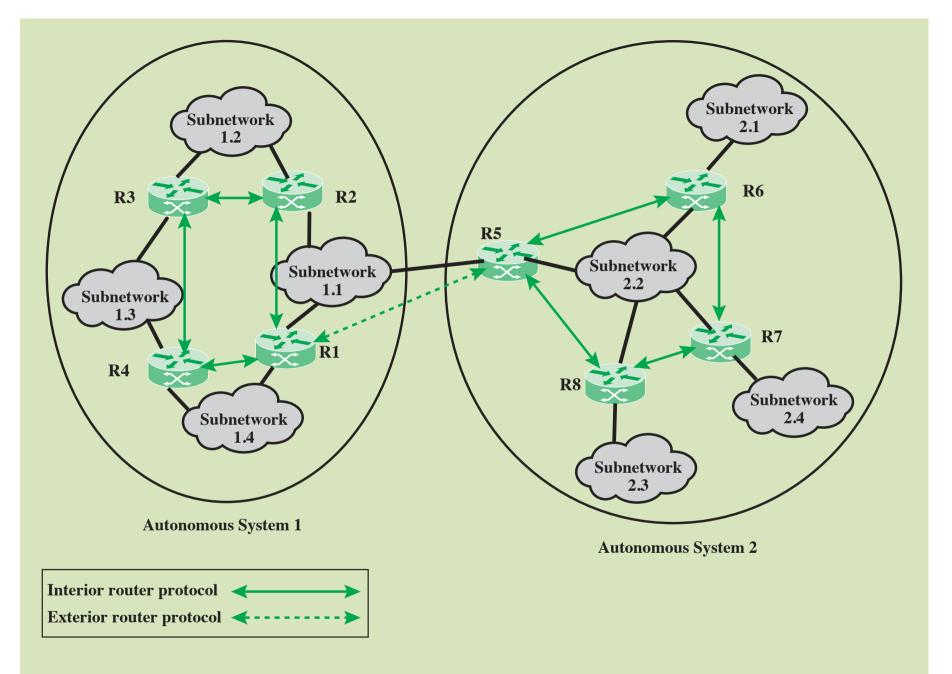
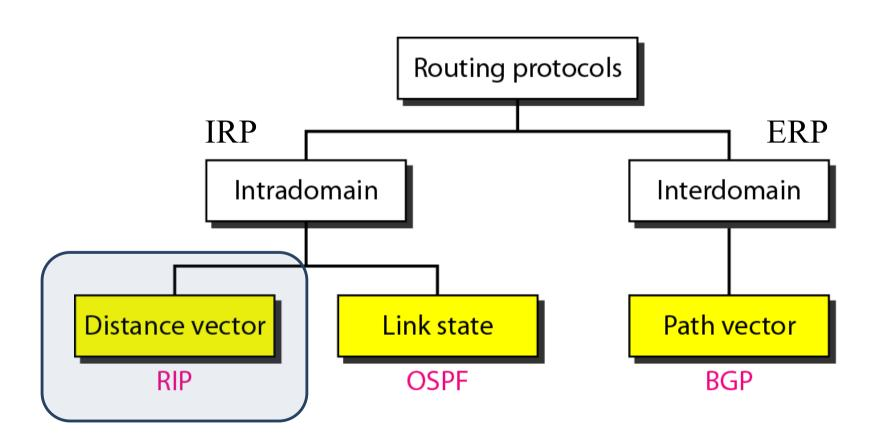


Figure 19.9 Application of Exterior and Interior Routing Protocols

Routing Algorithms and Protocols



Distance-Vector Routing

- Routing Information Protocol (RIP)
- Requires that each node exchange information with its neighboring nodes
 - Two nodes are said to be neighbors if they are both directly connected to the same network
- Used in the first-generation routing algorithm for ARPANET
- Each node maintains a vector of link costs for each directly attached network and distance and next-hop vectors for each destination

RIP (Routing Information Protocol)

- Included in BSD-UNIX Distribution in 1982
- Distance metric:
 - # of hops (max 15) to destination network
- Distance vectors:
 - exchanged among neighbours every 30" via Response Message (advertisement)
- Implementation:
 - Application layer protocol, uses UDP/IP

A RIP Forwarding/Routing Table

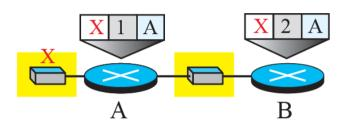
Destination=net	Cost	Next hop=router
123	3	A
32	5	D
16	3	A
7	2	-

RIP update message

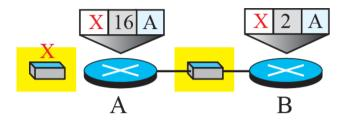
- Contains the whole forwarding table
- Action on reception:
 - Add 1 to cost in received message
 - Change next hop to sending router
 - Apply RIP updating algorithm

Received update msgs identify neighbours!

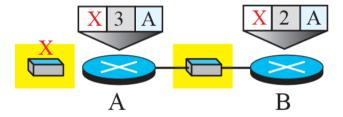
Two node instability/Count to inifinity



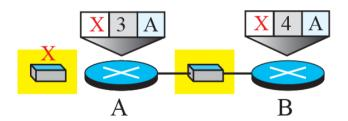
a. Before failure



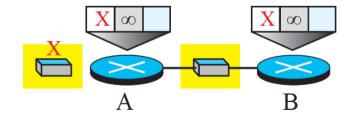
b. After link failure



c. After A is updated by B

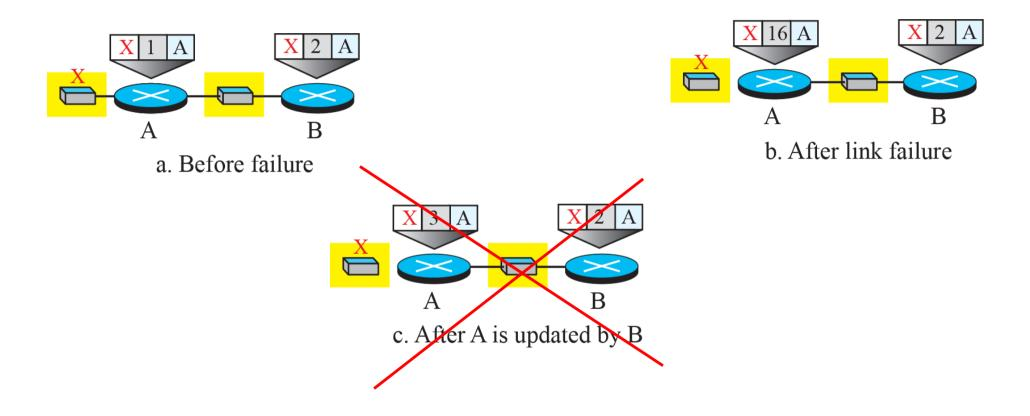


d. After B is updated by A



e. Finally

Split Horizon breaks Count to inifinity

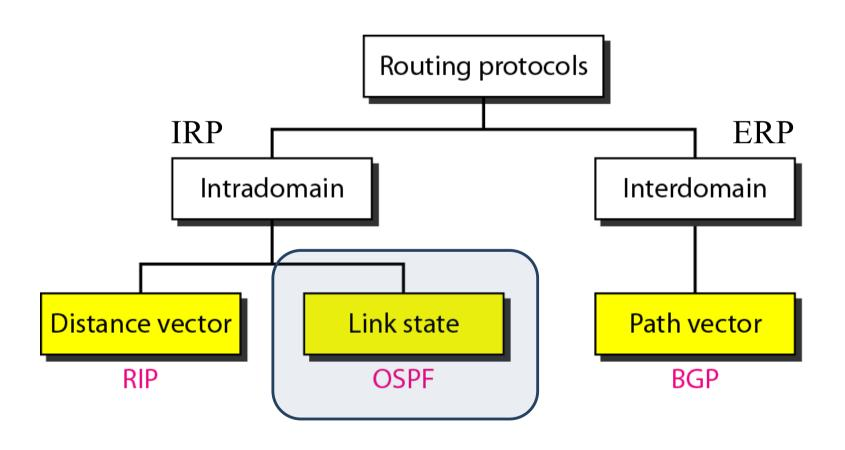


I have a route to X, but I got it from A so I won't tell A about it!

RIP: Link Failure and Recovery

- If no advertisement heard after 180"
 - Neighbour/link declared dead
 - Routes via neighbour invalidated (infinite distance = 16 hops)
 - New advertisements sent to neighbours (triggering a chain reaction if tables changed)

Routing Algorithms and Protocols



Link-State Routing

- Designed to overcome the drawbacks of distance-vector routing
- When a router is initialized, it determines the link cost on each of its network interfaces
- The router then advertises this set of link costs to all other routers in the internet topology, not just neighboring routers
- From then on, the router monitors its link costs
- Whenever there is a significant change the router again advertises its set of link costs to all other routers in the configuration
- The OSPF protocol is an example
- The second-generation routing algorithm for ARPANET also uses this approach

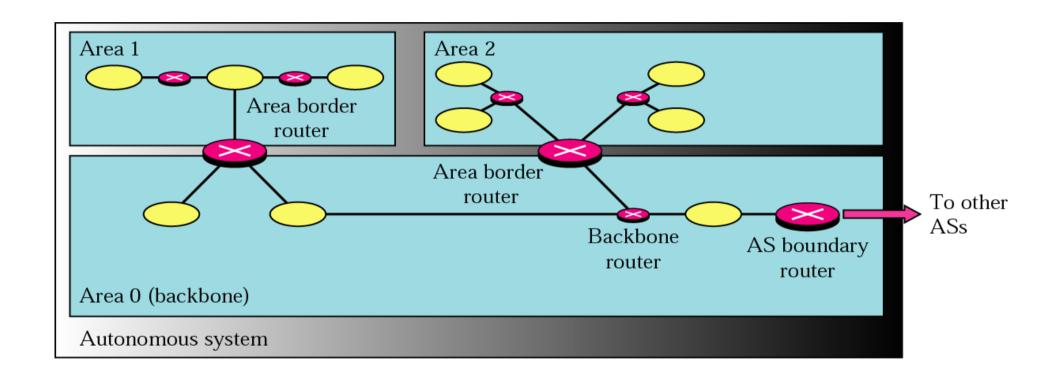
Open Shortest Path First (OSPF)

- RFC 2328 (Request For Comments)
- Used as the interior router protocol in TCP/IP networks
- Computes a route through the internet that incurs the least cost based on a userconfigurable metric of cost
- Is able to equalize loads over multiple equalcost paths

OSPF (Open Shortest Path First)

- Divides domain into areas
 - Limits flooding for efficiency
 - One "backbone" area connects all
- Distance metric:
 - Cost to destination network

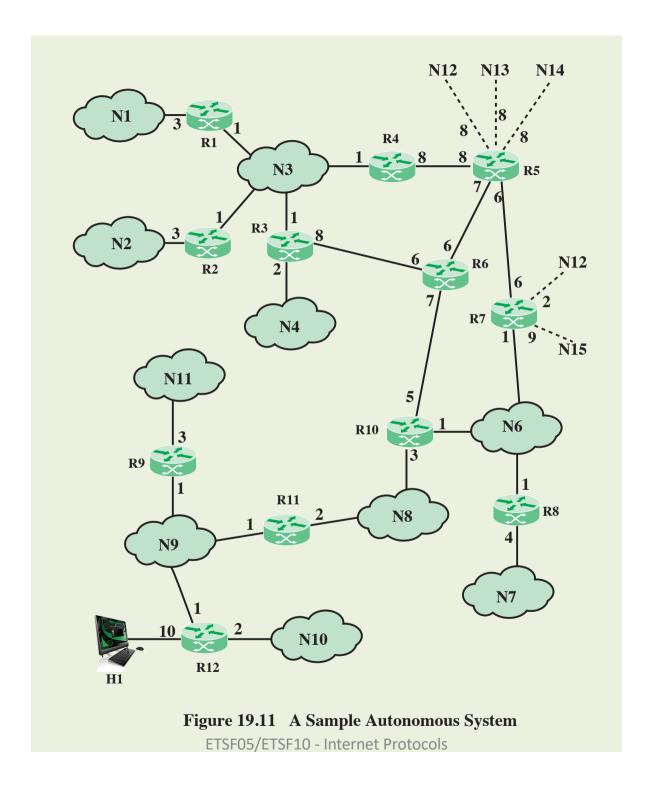
Areas, Router and Link Types

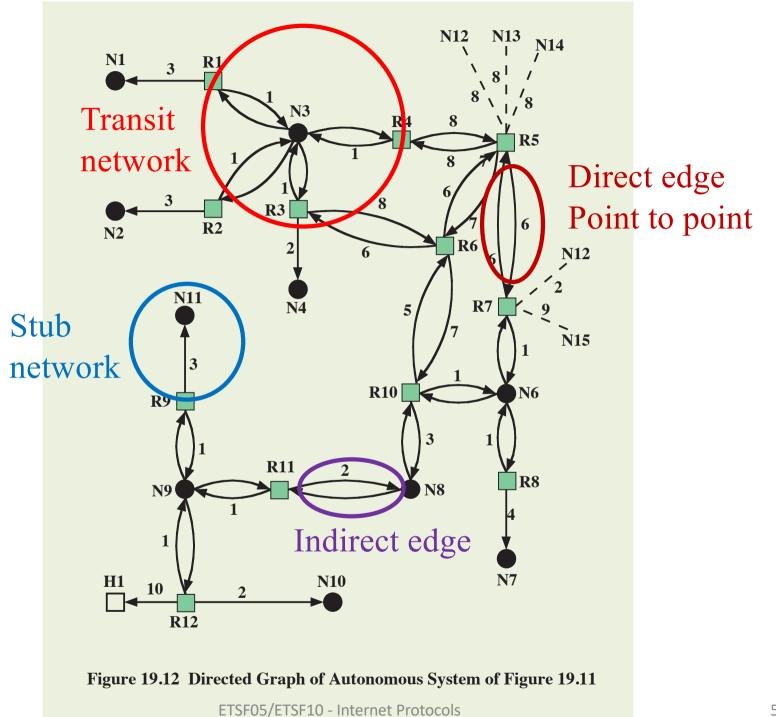


Graph

Network topology expressed as a graph

- Nodes
 - Routers
 - Networks
 - Transit, passing data through
 - Stub, end network (not transit)
- Edges
 - Direct, router to router
 - Indirect, router to network





Hello message

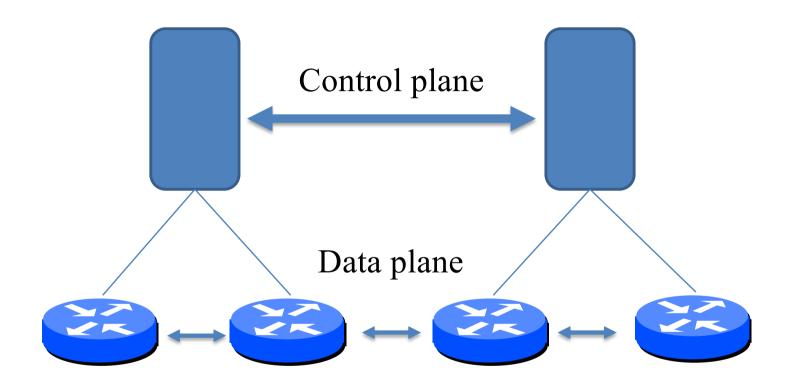
- Find neighbours
- Keep contact with neighbours: I am still alive!
- Sent out periodically (typically every 10th second)
- If no hellos received during holdtime (typically 30 seconds), neighbour declared dead.

Compare RIP update messages

Dijkstra's Algorithm

- Finds shortest paths from given source node to all other nodes
- Develop paths in order of increasing path length
- Algorithm runs in stages
 - Each time adding node with next shortest path
 - Algorithm terminates when all nodes have been added to T

Software Defined Networks SDN



Traditional routing

- For connectivity, not performance
 - Does not separate traffic classes
 - Rather inflexible
 - Does not play well with NAT, Firewalls etc.
- SDN integrates many different layer-3 functions

SDN

- Separates policies/algorithms to determine forwarding rules from data path
 - Uses many more parameters (potentially)
 - Flow specific rules
 - Can centralise control to use path optimisation (one controller, many switches)
- Programmable controllers are easy to maintain, also in "real time"

Packet fields used by SDN (Open Flow 1.0)

- MAC {source, dest., Eth type, VLAN ID, VLAN prio}
- NETWORK IP {Source, Dest., Proto, TOS}
- TRANSPORT TCP/UDP {Source port, Dest. Port}

Extended functionality, examples

- IP addresses + TCP/UDP ports
 - NAT functions (address expansion)
 - Firewalling, allowed connections, services
- VLAN ID, IP TOS field
 - QoS management, prioritisation
 - Per flow treatment, queuing/scheduling